Parent Title I Presentation

BERKELEY ELEMENTARY SCHOOL September 10, 2024

How Is Title I Utilized At Berkeley Elementary?

To increase student achievement: A <u>needs based assessment</u> is conducted by school staff through survey input, our instructional leadership team, and the PTO and/or input from our parent surveys to determine supports most needed:

- Additional faculty and staff (ISL and Social worker)
- Professional development for staff
- Instructional supplies and materials
- Planning & coaching sessions for the new ELA curriculum (Wit & Wisdom)
- Therapeutic classroom

2

Building Goals

- The number of students in BB will decrease by 5% building wide in math and ELA as measured from Galileo benchmark 1 to Galileo benchmark 3. (Instructional goal)
- Berkeley will schedule four family fun events that occur after a PTO meeting to encourage at least 25% of our parents to attend for the purpose of improving our partnership between home and school. (Climate & Culture goal)
- BK will improve Tier 1 implementation by aligning PBIS building wide behavioral universals with effective classroom practices and the implementation of No Nonsense Nurturer as evidenced by effective teacher evaluation scores and a decrease in discipline referrals in the area of disruptive behaviors by 25% by the end of the 2024-2025 school year. (SEL/Behavior goal)
- At least 80% of the students at BK will be in attendance for at least 90% of the time during the 2024-2025 school year. (Attendance)


3

DATA REVIEW

PROPORTIONAL ATTENDANCE DATA

| School | |
|-------------|-------|
| Berkeley ES | 67.71 |

PROPORTIONAL ATTENDANCE BY GRADE



DISCIPLINE DATA

| Total Incident Trends- YTD by School Berkeley Elementary School | | | | | |
|------------------------------------------------------------------|-------|--|--|--|--|
| | | | | | |
| 1,047 | 1,248 | | | | |

Specific Incident Trends- YTD by School

| | 7 | 2023 | 2024 | | |
|----------------------|---------------------------|----------------------|---------------------------|----------------------|--|
| Incident Description | Total School Incidents | % of Total Incidents | Total School Incidents | % of Total Incidents | |
| PHYSICAL AGGRESSION | 144 | 13.75% | 329 | 26.36% | |
| DISRUPTIVE BEHAVIORS | 248 | 23.69% | 296 | 23.72% | |
| FIGHTING | 152 | 14.52% | 197 | 15.79% | |
| OUT OF ASSIGNED AREA | 71 | 6.78% | 96 | 7.69% | |
| VERBAL CONFLICT | 148 | 14.14% | 94 | 7.53% | |
| NONCOMPLIANCE | 87 | 8.31% | 75 | 6.01% | |
| THREAT/INTIMIDATION | 44 | 4.20% | 40 | 3.21% | |
| BUS BEHAVIORS | 38 | 3.63% | 34 | 2.72% | |

DISCIPLINE DATA-YTD

| Action Trends- YTD by School | | | | | | | | |
|-------------------------------------------------------------------------------------------------------------------------------------------------------------------------------------------------------------------------------------------------------------------------------------------------------------------------------------------------------------------------------------------------------------------------------------------------------------------------------------------------------------------------------------------------------------------------------------------------------------------------------------------------------------------------------------------------------------------------------------------------------------------------------------------------------------------------------------------------------------------------------------------------------------------------------------------------------------------------------------------------------------------------------------------------------------------------------------------------------------------------------------------------------------------------------------------------------------------------------------------------------------------------------------------------------------------------------------------------------------------------------------------------------------------------------------------------------------------------------------------------------------------------------------------------------------------------------------------------------------------------------------------------------------------------------------------------------------------------------------------------------------------------------------------------------------------------------------------------------------------------------------------------------------------------------------------------------------------------------------------------------------------------------------------------------------------------------------------------------------------------------|-------------------------------|--------------------|-------------------|--------------------|--|--|--|--|
| TOWN THE TOWN TO STATE OF THE TOWN THE | 20 | 23 | 2024 | | | | | |
| Action Description | Number of Actions | % of Total Actions | Number of Actions | % of Total Actions | | | | |
| Out-of-school Suspension | 104.0 | 9.93% | 177.0 | 14.18% | | | | |
| In-school Suspension | 178.0 | 17.00% | 586.0 | 46,96% | | | | |
| Student Conference | Student Conference 52.0 4.97% | 4.97% | 23.0 | 1.84% | | | | |
| Null | 50.0 | 4.78% | 25.0 | 2.00% | | | | |
| Parent Notification (phone call) | 175.0 | 16.71% | 138.0 | 11.06% | | | | |
| Parent Conference | 38.0 | 3.63% | 43.0 | 3.45% | | | | |
| Restorative Session | 103.0 | 9.84% | 87.0 | 6.97% | | | | |
| Parent Notification (letter) | 2.0 | 0.19% | | | | | | |
| In Conjunction With Multiple Referrals | 54.0 | 5.16% | 32.0 | 2.56% | | | | |
| Warning | 113.0 | 10.79% | 97.0 | 7.77% | | | | |

DISCIPLINE DATA-YTD

| İ | Total Incident Trends- YTD by Grade | | | | | | | |
|----------------------------------|-------------------------------------|------|------|--|--|--|--|--|
| Name | Grade L | 2023 | 2024 | | | | | |
| Berkeley Elementary School | n | 323 | 453 | | | | | |
| | 4 | 463 | 524 | | | | | |
| | 5 | 261 | 270 | | | | | |

| | (% of students who met grow | Galileo Growth vth expectation from Benchma | rk 1 to Benchmark 3) | |
|----------------------------|-----------------------------|----------------------------------------------|----------------------|--|
| | | Content | | |
| | ELA | Math | Science | |
| Berkeley Elementary School | 52.53% | 49.84% | 36.51% | |

Galileo Growth/Grade

(% of students who met growth expectation from Benchmark 1 to Benchmark 3)

| | | (70073 | (Not students who met growth expectation from Benchmark 1 to Benchmark 3) | | | | | | |
|----------------------------|---------------|--------|----------------------------------------------------------------------------|---------------|---------|--|--|--|--|
| | | | | Content | | | | | |
| | | Grade | ELA | Math | Science | | | | |
| Berkeley Elementary School | School | 3 | 34.95% | 34.31% 65.69% | 37.86% | | | | |
| | ey Elementary | 4 | 49.00% | 43.56% 56.44% | 39.18% | | | | |
| | Berkel | 5 | 28.32% | 30.70% | 33.04% | | | | |

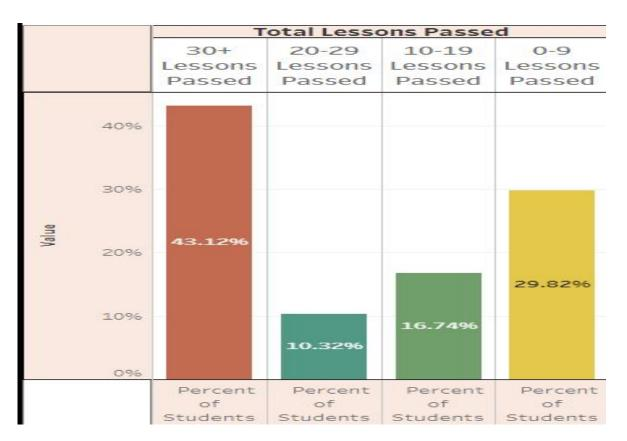
2024 GALILEO DATA

| | | | | Galileo Achievn | nent Levels- B3 | | | |
|------------------|----------------------------|-------|---------|-----------------|-----------------|------------------|----------|-------|
| | | | | | Benchmark 3 A | chievement Level | | |
| | | Grade | Content | Below Basic | Basic | Proficient | Advanced | |
| | Berkeley Elementary School | | ELA | 76.70% | 16.50% | 4.85% | 1.94% | |
| | | 3 | Math | 71.57% | 16.67% | 7.84% | 3.92% | |
| | | | Science | 77.67% | 18.45% | 2.91% | 0.97% | |
| School Name | | 4 | 4 | ELA | 58.00% | 38.00% | 4.00% | |
| 0 | | | | Math | 74.26% | 20.79% | 3.96% | 0.99% |
| SCH ₂ | E E | | Science | 75.26% | 20.62% | 4.12% | | |
| 0) | ey [| 5 | | ELA | 42.48% | 37.17% | 16.81% | 3.54% |
| | <u>\$</u> | 5 | Math | 59.65% | 30.70% | 6.14% | 3.51% | |
| | Bei | | Science | 51.30% | 42.61% | 6.09% | | |

2024 MAP DATA

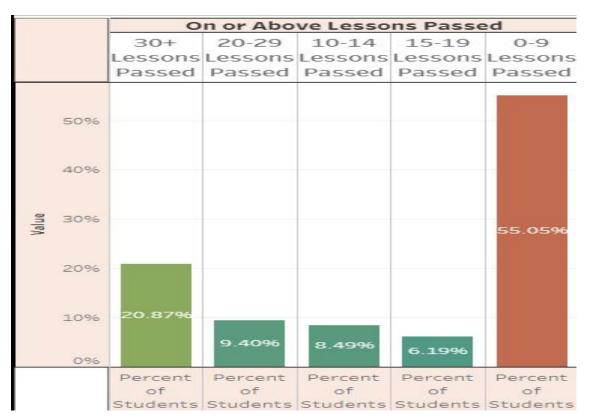
| School Name | Content Area - Grade | Below Basic % | Basic % | Proficient % | Advanced % | # of Students | MPI |
|-------------|----------------------|---------------|---------|--------------|------------|---------------|-------|
| BERKELEY E | ELA - Gr 03 | 62.3 | 28.0 | 8.7 | 0.8 | 125 | 297.0 |
| BERKELEY E | ELA - Gr 04 | 45.9 | 43.5 | 8.8 | 1.6 | 124 | 319.3 |
| BERKELEY E | ELA - Gr 05 | 45.3 | 39.8 | 13.2 | 1.5 | 128 | 325.3 |
| BERKELEY E | Math - Gr 03 | 71.6 | 22.8 | 2.3 | 3.1 | 127 | 269.2 |
| BERKELEY E | Math - Gr 04 | 75.3 | 17.4 | 3.9 | 3.1 | 126 | 269.3 |
| BERKELEY E | Math - Gr 05 | 59.7 | 32.0 | 7.4 | 0.7 | 134 | 290.8 |
| BERKELEY E | Science - Gr 05 | 64.9 | 27.6 | 7.4 | 0.0 | 134 | 291.6 |

BK IMAGINE MATH DATA (TOTAL LESSONS PASSED)



BK IMAGINE MATH DATA (LESSONS PASSED ON OR ABOVE

LEVEL)



STUDENT ACHIEVEMENT DATA

Strengths-ISL coaching of teachers and support with the implementation of Imagine Math, Lang. and Lit. and the new ELA curriculum (Wit & Wisdom and UFLI), materials and supplies for teachers to support ELA curriculum, MySci curriculum, increased usage of Imagine Math and Lang. and Lit, and weekly PLC meetings to focus on improving instruction and increasing student achievement

Weaknesses- Need for more small group instruction, implementation of all components within ELA & math to allow students to grapple with more challenging tasks, and more scaffolding within subjects for learners below grade level to prepare them for independent work, and the need to ensure a building wide focus on data sharing with students multiple times per quarter

STUDENT ACHIEVEMENT DATA

Needs/Action Steps- ISL to support teachers with the implementation of Wit & Wisdom lessons during planning sessions and observations, PLC support and support with our professional learning cycles, after school tutoring in areas of math and/or reading, bus transportation for after school tutoring, and building wide reading/math intervention for all students who are not performing on grade level

the

CURRICULUM RESOURCES

- -Math -Eureka
- -ELA-Wit & Wisdom and 95% Group (phonics)
- -PALS-Daily Partner Reading
- -Science-MySci
- -Social Studies-Studies Weekly
- -Imagine Math & Lang and Lit (supplemental resources to build skills)
- -Second Steps (Social Emotional Learning)

CURRICULUM DATA

Strengths- Social Emotional Learning Curriculum, Imagine Math & Lang and Lit implementation, MySci, weekly PLC meetings, and coaching/planning support and feedback for new ELA curriculum and math

Weaknesses- Building wide utilization of student data to incorporate small group instruction during ELA & math and bi-weekly progress monitoring aligned to district benchmarks and state standards)

STAFF WILL...

- Assist students in reaching their fullest potential with the belief that all children can learn and be successful.
- Provide ongoing oral and written communication to parents and students regarding performance and assessment results.
- Enable each student to achieve and make academic progress toward meeting the Missouri Learning Standards.
- Assure every student access to quality learning experiences appropriate to their development.
- Teach students strategies to use in order to gain competence in math and reading.
- Support all students with self-regulation and strategies for regulating their emotions.
- Encourage the implementation of a parent involvement policy that facilitates meaningful parent involvement.

ATTENDANCE MATTERS

- Missing 10% or about 2 days each month over the course of a school year,
 can make it harder to learn to read
- Students can still fall behind if they miss 1 or 2 days every few weeks
- Being late to school can lead to poor attendance
- Absences and tardiness can affect the whole classroom if the teacher has to slow down learning to help children catch up

ATTENDANCE MATTERS

- Students who arrive late must be signed in by an adult when entering the building
- Be sure to email the school or your child's teacher when they are absence for any reason, we must have documentation
- The goal is to have your child at school at least 90% of the time as it is difficult to make up missing work or time missed during instruction
- When students are sick please allow them to stay home

PARENT ENGAGEMENT

- Parent Conferences
- Frequent messages through class dojo
- Frequent mass emails, text messages, and newsletters
- Academic Events
- Fine Arts nights and Black History event

PARENT COMPACT

A Parent Compact is an agreement between the school and a family to improve student performance.

Take a moment to review your parent compact.

PARENT COMPACT

Parent will:

- Provide adequate time to work with my child each day which includes a quiet space for learning at home.
- Attend conferences and other meetings pertaining to my child and his/her education.
- Ask my child about the focus of their learning.
- Monitor my child's in person and online learning to ensure their success at school.
- Assist my child in keeping their chromebook safe from damage.
- Send my child to school on time on a regular basis.
- Communicate with my child's classroom teacher as questions arise.

PARENT PLAN

The Parent Policy/Plan ensures the school provides parents with:

- Timely information about Title I
- Flexible meeting schedules
- Info about our curriculum and assessments
- Opportunities to make decisions

PARENTS RIGHT TO KNOW

- Parents have a right to request and review their child's teacher credentials.
- Parents/guardians will be notified if their child is being instructed by a teacher that is not appropriately certified to teach in their state for four or more weeks.

PARENT FEEDBACK

- Please take a moment to complete the survey to provide us with your feedback.
- Each parent received an email within the past 24 hours with a link to complete the survey.
- There are extra computers located in the back of the cafe if you need to take a moment to complete the survey.
- Classroom presentations will begin within 10 minutes. Surveys may also be completed at the end of this event. Thank you in advance for your time.
- Be sure to take a moment to review our parent plan.

HELPFUL LINKS FOR FAMILIES

Berkeley Elementary School website

District Curriculum

Campus Parent (infinitecampus.org)

Social Worker Services

Free Online Resources for Students

QUESTIONS???

